

CORPORATE BRIEFING

Fiscal year 2021

Nishat Chunian Limited (NCL)

- Vertically integrated textile company set up in 1990
- Amongst the top five textile manufacturers



Nishat Chunian Power Limited (NCPL)

Independent power producer with a capacity of 200 MW

Nishat Chunian USA Inc.

Foreign subsidiary facilitating Sales to USA

1991

First Spinning mill set up with 14,400 spindles

1998

Diversified into Weaving with 99 A 200MW IPP started air jet looms and expanded Spinning

2006

Branched out into Home **Textiles**

2010

commercial operations

2014

Set up 46 MW captive power plant

2016

Diversification into retail business – The Linen Company (TLC)

HISTORY OF NISHAT CHUNIAN GROUP

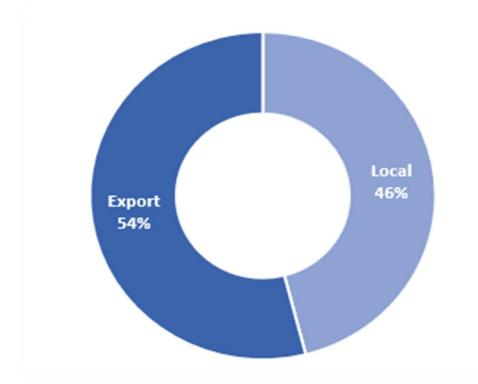
NISHAT CHUNIAN LIMITED

DIVISIONS

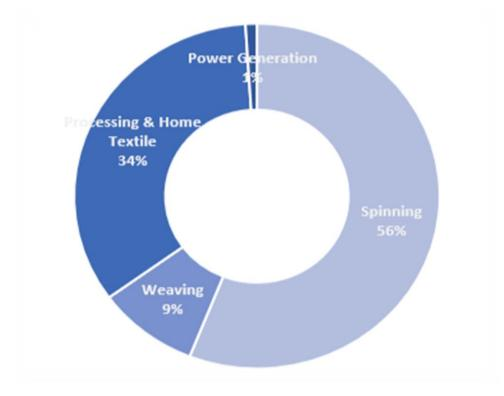
- Spinning
- Weaving
- Home Textiles
- Power Generation
- Retail Business

Company Market Profile

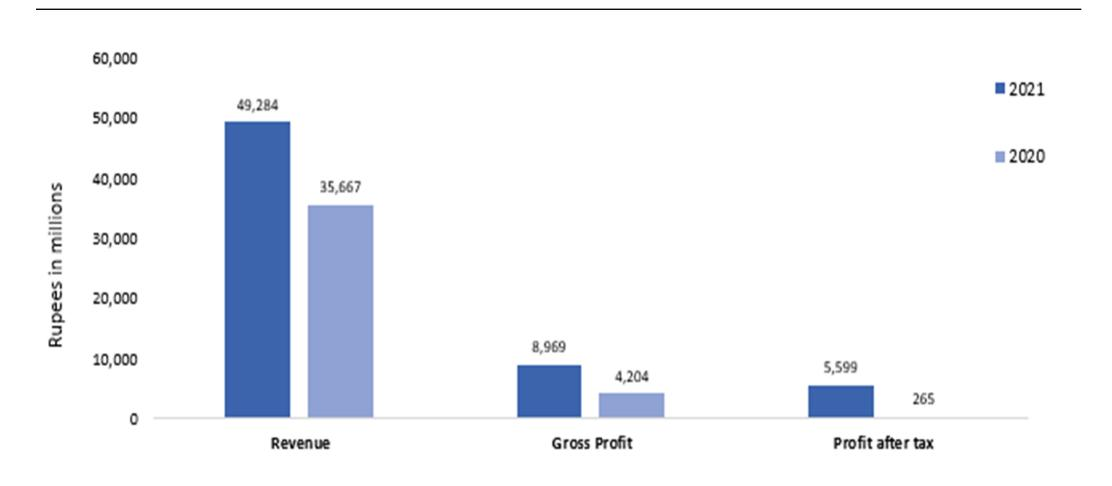
Sales Break Up Market Wise



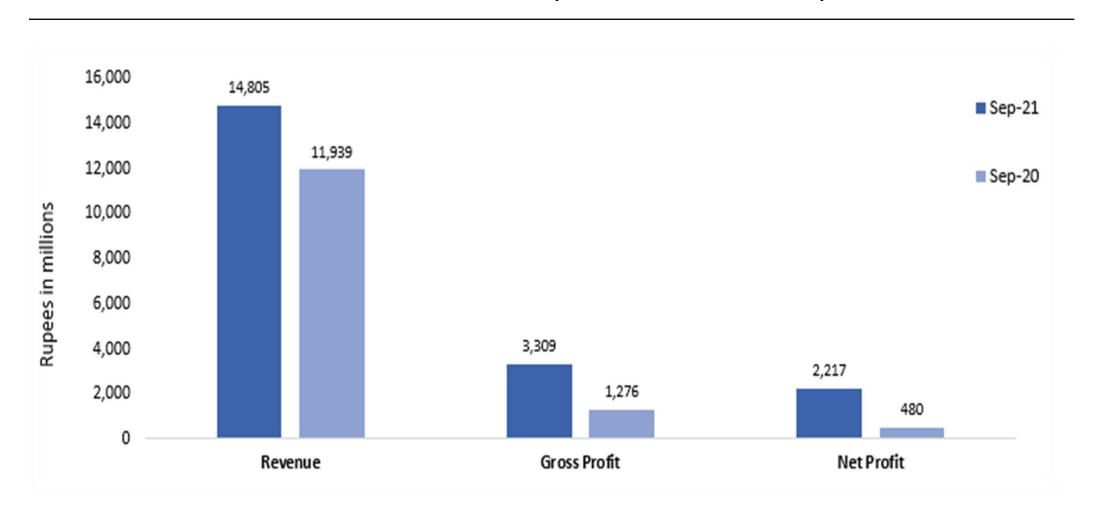
Sales Break Up Segment Wise



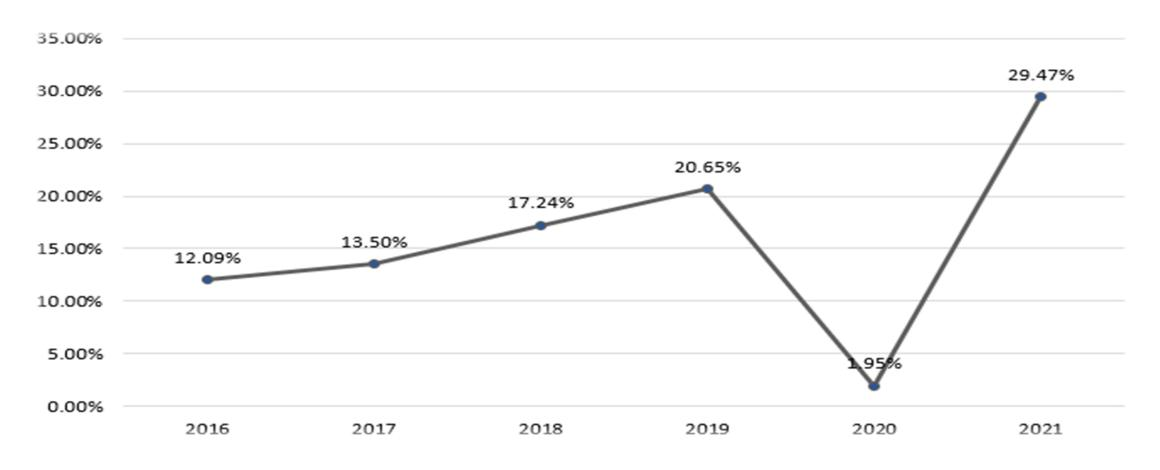
Financial Review – Sales, GP & NP (FY-21)



Financial Review - Sales, GP & NP (1st Quarter FY-22)



RETURN ON EQUITY (ROE)



Dividend Yield % 12.00% 10.00% 8.00% 6.00% 4.00% 2.00% 0.00% 2016 2017 2018 2019 2020 2021

2.16 times

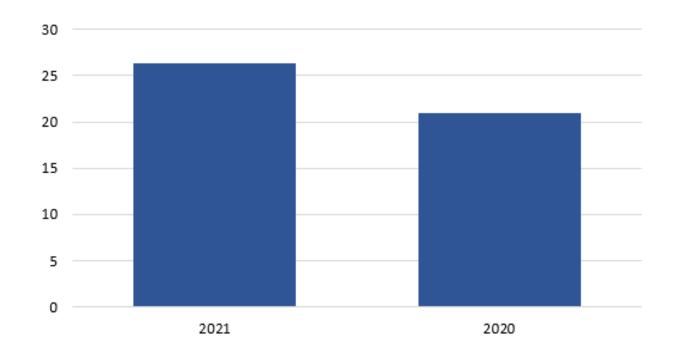
PRICE TO EARNING RATIO

PKR 50.29

MARKET PRICE OF NCL vs. PKR 32.45 in 2020

SPINNING

Sales (PKR Bln)



39%
YARN EXPORTS

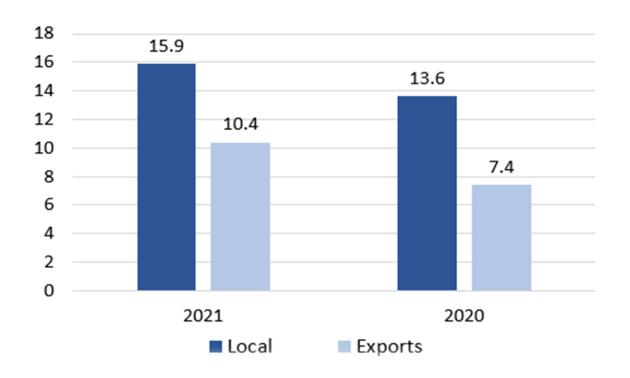
vs. 35% last year

25.8%

Growth in YARN SALES

SPINNING

Sales (PKR Bln)



29%

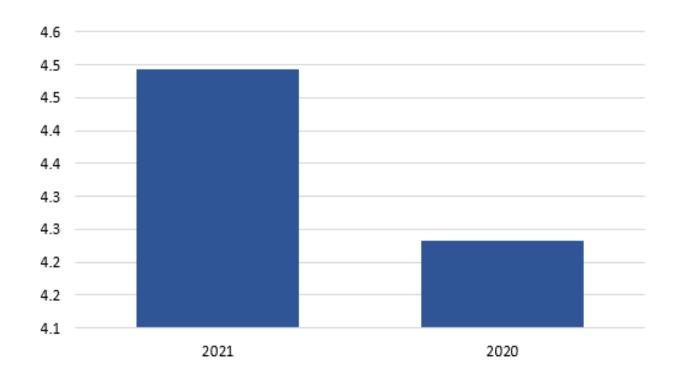
Increase in YARN EXPORTS vs. last year

15%

Growth in Local YARN SALES YOY

WEAVING

Sales (PKR Bln)



30%

EXPORTS

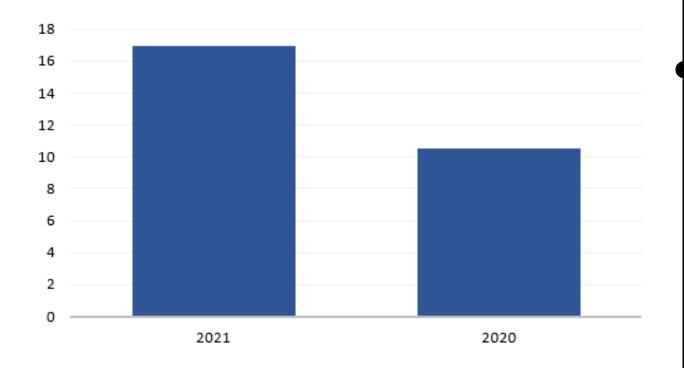
vs. 54% last year

6.19%

Growth in SALES

Home Textile

Sales (PKR Bln)



86%

EXPORTS

vs. 87% last year

61.50%

Growth in SALES

Company Profile - Business Segments

Spinning

 Production capacity of 80.8 million Kgs of Yarn per anum. Capacity Utilization 98.3%.

Weaving

 Production capacity of 345.6 million square meters of fabric per anum. Capacity utilization 87%.

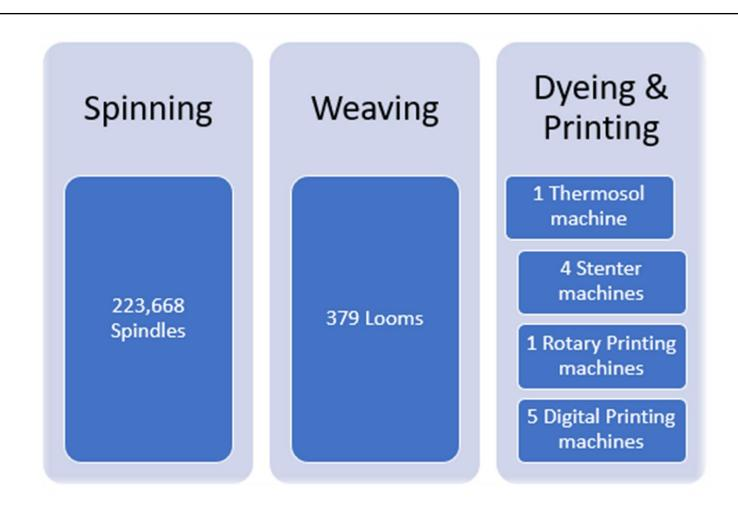
Dyeing & Printing

 Dyeing capacity of 54.4 million meters of fabric per anum.Capacity utilization 88%.

Stitching

 The plant capacity of this division is indeterminable due to multi product plant involving varying run length of order lots.

Company Profile-Business Segments



Future Outlook

Spinning - Installation of new Auto-Coro machines by Schlafhorst

Spinning - Waste Recovery plant installation

Spinning - revamping ring frames and auto cone machines

Weaving - New state of the art Jacquard Looms

Dyeing - Installaion of new stitching production line

Stitching - set up of new stitching units

Retail - Plans for Retail Business Growth

THE END